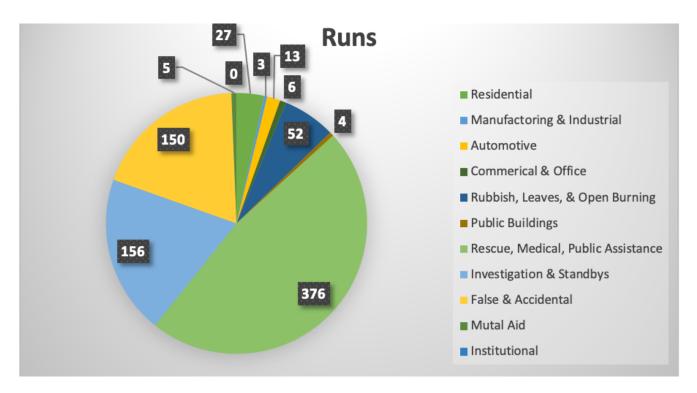
Fremont Fire Department

Annual Report

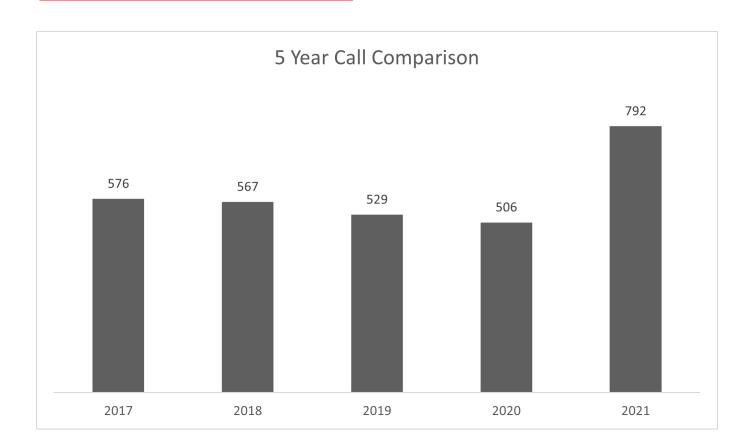


Paul Halbeisen, Fire Chief

2021 Fire Calls

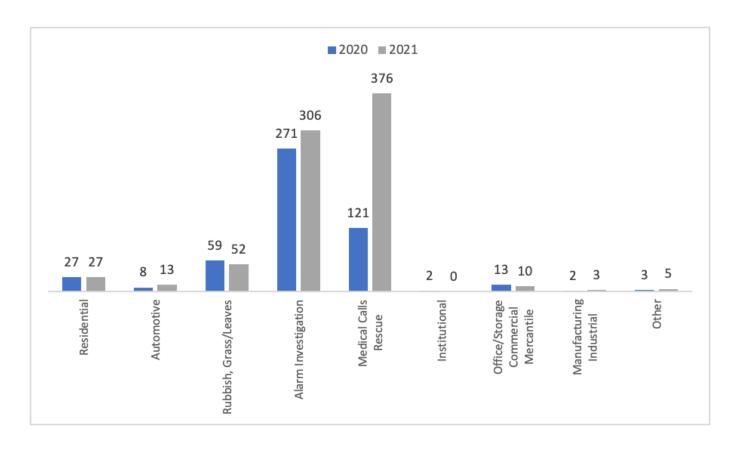


792
TOTAL RUNS



Alarm Trends

2020 vs 2021 Alarms by Incident Type

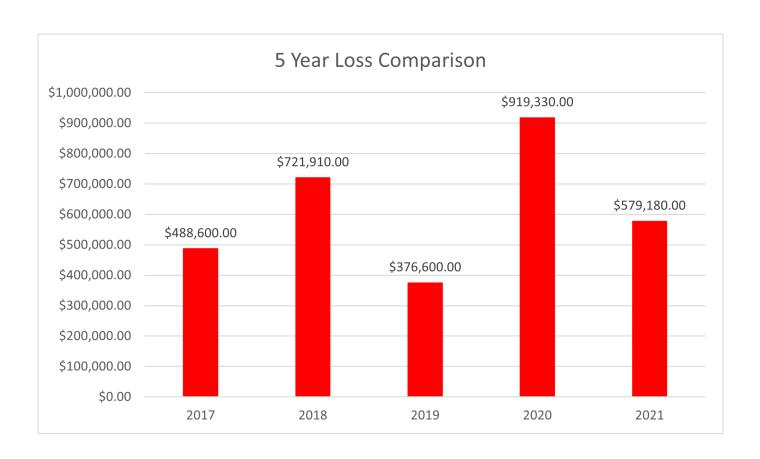




2021 Estimated Loss

Residential	\$476,500.00
Manufacturing & Industrial	\$13,000.00
Automotive	\$80,050.00
Commercial & Office	\$1,000.00
Rubbish, Leaves & Open Burning	\$0.00
Public Buildings	\$8,530.00
Rescue, Medical, Public Assistance	\$0.00
Investigation & Standbys	\$100.00
False & Accidental	\$0.00
Mutual Aid	\$0.00
Institutional	\$0.00

\$579,180
TOTAL ESTIMATED LOSS



Annual Activity Report

Professional Development

In Service Training:

Crew	Total Hours of Training	Average per Man
A: Capt. Bennett Lt. Dearth	1,015	127
B: Capt. Crowell, Jr. Lt. Quaintance	1,047	150
C: Capt. Mezinger Lt. Mosher	927	116

Total Hours: 2,989 Average: 131

Off-Duty Training:

- Firehouse Expo Training
- First Responder/EMT C.E.U. Classes
- Certified Fire Service Instructor Certification-BGSU
- EMT Basic Certification Course; Owens College Fire Officer I, II, & IV Certification- BGSU
- Juvenile Firesetter Intervention Specialist-O.F.A.
- Oathkeeper's Fire Evolutions & Conference
- VFIS Emergency Vehicle Driver Training Program
- Fire Incident Safety Officer- O.F.A.
- Vickery Environmental, Inc. Mutual Aid Training Class
- Davis-Besse Radiological Training



- C.P.R. Instructor Update Meetings-Vanguard Vocational School
- Fire Instructor Update Meetings-Vanguard Vocational School
- Fire Officer I, II, & IV Certification- BGSU State Fire School
- Fire Safety Inspector Certification- BGSU State Fire School
- Work Performance Evaluation Annual SCBA Drill
- EMT Paramedic Certification- Four County C.C.
- Hazmat Technician Refresher Course
- N.W.O.F.P.A Monthly Inspector Seminars



Fire Safety, Education, & Prevention

	•	•
Tra		ING
I I a		ing
		0

0	Fire Safety Education/Prevention Programs	
	Conducted	12
		1 2

Fire Extinguisher Training Programs Conducted

Total number of persons trained/instructed 1,118

 Course in Ice Safety & Cold Weather Emergencies presented to 4th grade students at public & parochial schools

Students Instructed:	214
Teachers Participating:	17

Hose Pressure Tests:

 1-1/2 inch hose: 	50 ft.
 1-3/4 inch hose: 	6,020 ft.
○ 2-1/2 inch hose:	4,550 ft.
o 5 inch hose:	5,725 ft

Total fire hose tested in 2021: 16, 345 ft
Total fire hose approved & in service 2 16,295 ft.

• Fire Hydrant Inspections:

0	Total hydrants checked:	1,023
	Total hydrants pumped and/or winterized:	69
	Total hydrants in need of misc, attention:	34.

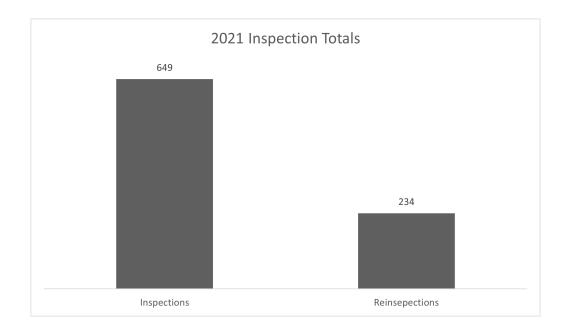
Building Inspections

Inspections and Re-Inspections:

883

Foster Home & Daycare Inspections:

8



Fire Drills

 Conducted by a Certified Fire Safety Inspector in public & private educational facilities. All fire drill records reviewed by a Certified Fire Safety Inspector.

Station Tours

Total number of fire station tours conducted

4

Total number of children & adults in attendance

32



Committees & Seminars Attended by FFD Members

- Sandusky Co. Emergency Planning Committee Monthly Meeting:
 - o Halbeisen, Cowell, Jr.
- Sandusky Co. Fireman's Association Monthly Meeting:
 - Schneider, Crowell, Jr., Montgomery
- Sandusky Co. Homeland Security WMD Terrorism Advisory Board:
 - Halbeisen, Schneider
- Sandusky Co. Child Fatality Review Board:
 - Halbeisen
- Ohio Fire Chief's Association:
 - Halbeisen
- 911 Advisory Board:
 - Halbeisen, Schneider
- Fremont City Safety Committee:
 - Schneider
- Sandusky Co. Youth Resource Committee:
 - Halbeisen
- Keep Dreams Alive Committee:
 - Schneider
- Dangerous Wild Animal Response Team:
 - Halbeisen
- ACE Mentoring Program:
 - Halbeisen, Mezinger, Shearn
- Project Lifesaver Oversight Committee:
 - Halbeisen
- Regional Dispatch Technical Advisory Committee:
 - Halbeisen